




TAKAHE/TLD

Yarı Dikey Tip Soğutucu Reyonu
Semi Vertical Type Cooler Cabinet



TLD

Yarı Dikey Tip Soğutucu Reyonu
Semi Vertical Type Cooler Cabinet

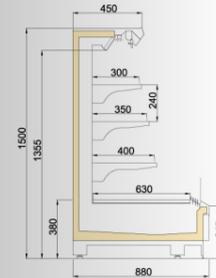


TAKAHE

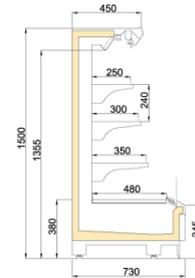
TEKNİK DETAYLAR

Technical Details

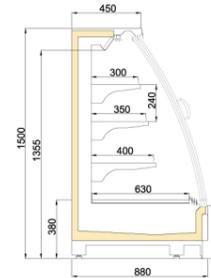
TAKAHE DP



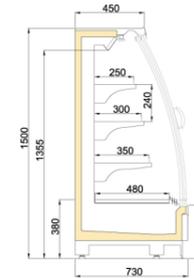
TAKAHE DP 900/H1500



TAKAHE DP 750/H1500

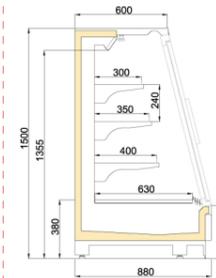


TAKAHE TLD 900/H1500

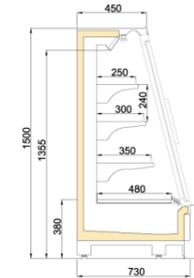


TAKAHE TLD 750/H1500

TAKAHE DGD/VNZ

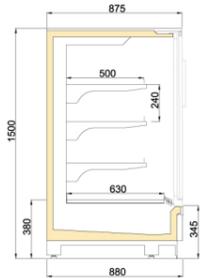


TAKAHE DGD/VNZ 900/H1500

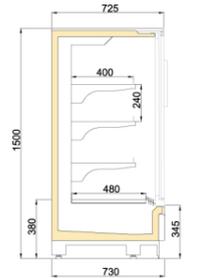


TAKAHE DGD/VNZ 750/H1500

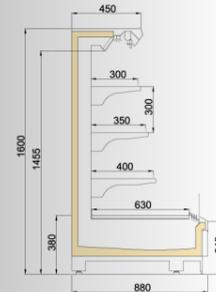
TAKAHE DGD/SKY



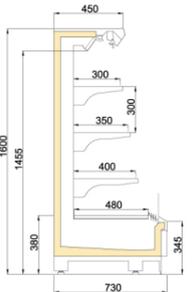
TAKAHE DGD/SKY 900/H1500



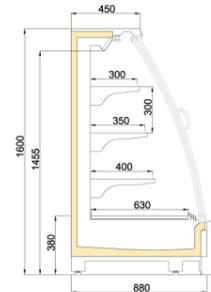
TAKAHE DGD/SKY 750/H1500



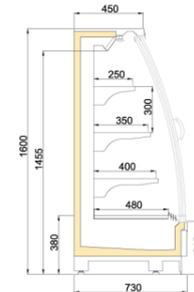
TAKAHE DP 900/H1600



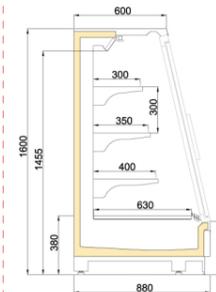
TAKAHE DP 750/H1600



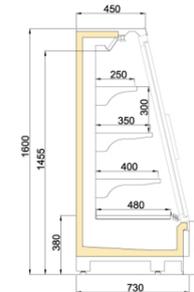
TAKAHE TLD 900/H1600



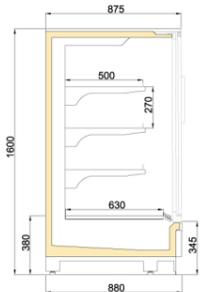
TAKAHE TLD 750/H1600



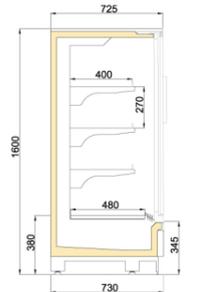
TAKAHE DGD/VNZ 900/H1600



TAKAHE DGD/VNZ 750/H1600



TAKAHE DGD/SKY 900/H1600



TAKAHE DGD/SKY 750/H1600

Available Modules / Kullanılabilir Modüller

Length/Uzunluk (mm)	1250	1875	2500	3750	Gondola / Head
Side panel/ Yan kapak (mm)	40	40	40	40	40

Operating Temperatures / Çalışma Sıcaklıkları

DP	MT	FV
M2 (-1/+7°C)	M1 (-1/+5°C)	H1 (+1/+10°C)

Ambient Conditions
Ortam Koşulları

25°C / 60% RH (EN ISO 23953-2)

